INSTRUCTIONS FOR FILLING UP THE APPLICATION FORM FOR UNIVERSITY-LEVEL ADMISSION – 2025

Applications are open for admission to B.Tech., M.Tech., MCA, M.Sc., and Integrated MCA (iMCA) programs at Silicon University, Odisha for the 2025-26 academic session. Interested candidates have to apply through ONLINE ONLY.

METHOD OF SUBMISSION OF APPLICATION FORM:

- The candidate has to read carefully, the "ADMISSION BROCHURE" and "INSTRUCTIONS FOR FILLING UP THE APPLICATION FORM - 2025".
- The candidate has to visit Silicon University official admission website: "https://silicon.ac.in/admissions-at-silicon/" and click on "REGISTRATION FOR ADMISSION 2025" for fresh admissions.





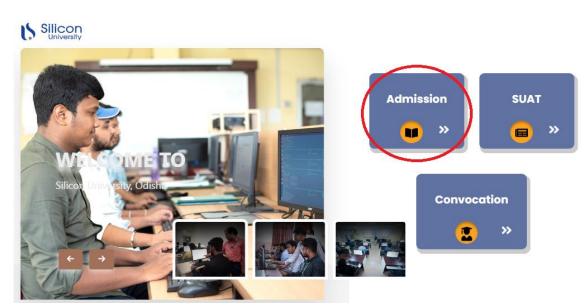
Silicon offers various undergraduate and postgraduate programs. Admission to Undergraduate Programs (B.Tech.) is based on the rank secured in JEE MAIN. Admission to Postgraduate Programs is based on the rank secured in GATE/OJEE PGAT (Odisha JEE Post Graduate Admission Test)/SUAT (Silicon University Admission Test) and/or percentage secured in qualifying UG examination.





REGISTRATION FOR ADMISSION 2025

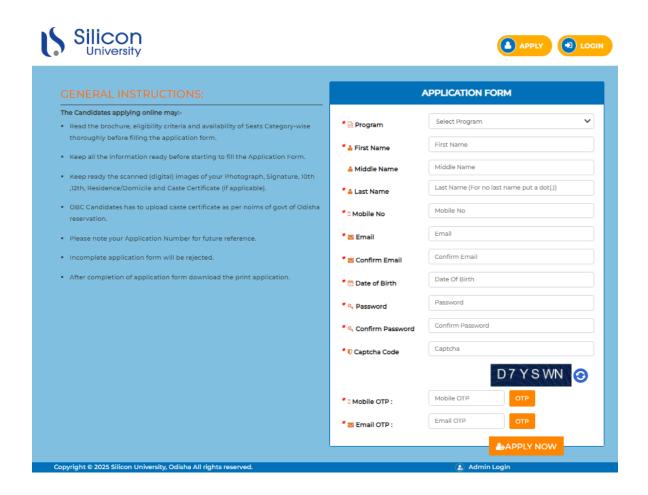
Click on the "Admission" link.



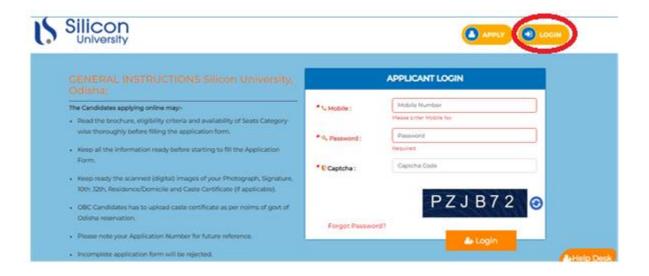
Now, Click on the "APPLY" button.



It directs to the "**APPLICATION FORM**" page. The candidate should provide all the authentic details while filling up the online application form.



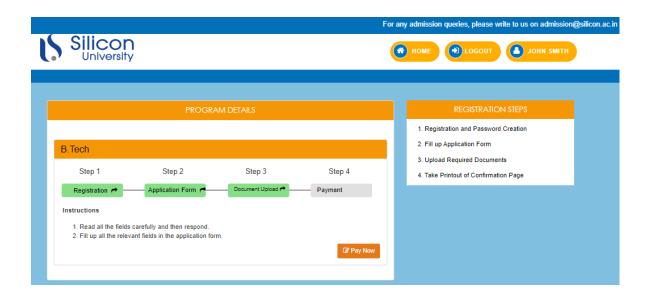
During subsequent visits to the admission portal, a candidate has to "**LOGIN**" to the "APPLICANT LOGIN" page by entering the **registered mobile number** and created **password**.



Once a candidate has logged on to admission portal then, he/she has to complete the process of application submission. There are few sections in the submission process which include:

- Filling up the application form (PROFILE DETAILS)
- Uploading relevant documents (DOCUMENT UPLOAD)
- Registration fee payment (Rs. 0.0 for 2025-26 session) (PAYMENT)
- Preview and print application

In each section, specific data need to be provided by the candidate.

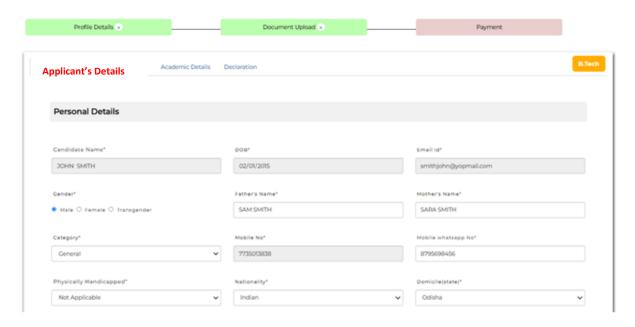


The **PROFILE DETAILS** section consists of three sub-sections as:

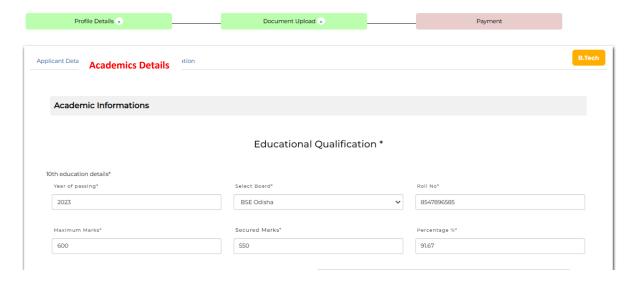
- APPLICANT'S DETAILS
- ACADEMICS DETAILS
- **O DECLARATION**

The candidate should correctly fill up with valid information in all pages.

APPLICANT'S DETAILS



ACADEMICS DETAILS



DECLARATION

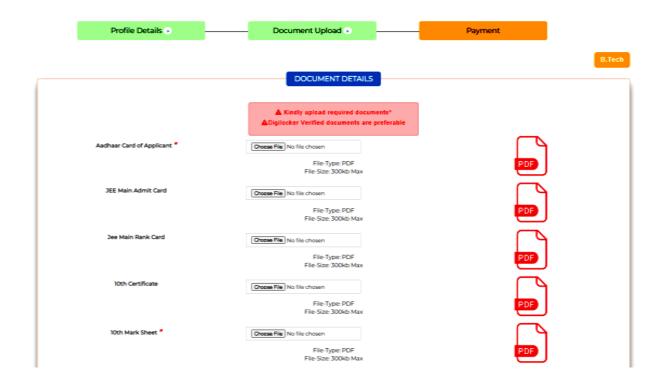


After this step, the candidate moves to the **DOCUMENT UPLOAD** page where he/she needs to upload few documents like AADHAAR CARD, JEE MAIN RANK CARD, 10th CERTIFICATE/MARKSHEET, 12th CERTIFICATE/MARKSHEET, PASSPORT PHOTOGRAPH and SIGNATURE.

Digilocker verified documents are preferable.

The PHOTOGRAPH and SIGNATURE are to be uploaded in JPG/JPEG format and other documents to be uploaded in PDF format only.

The maximum size of each document should be less than 300 KB.

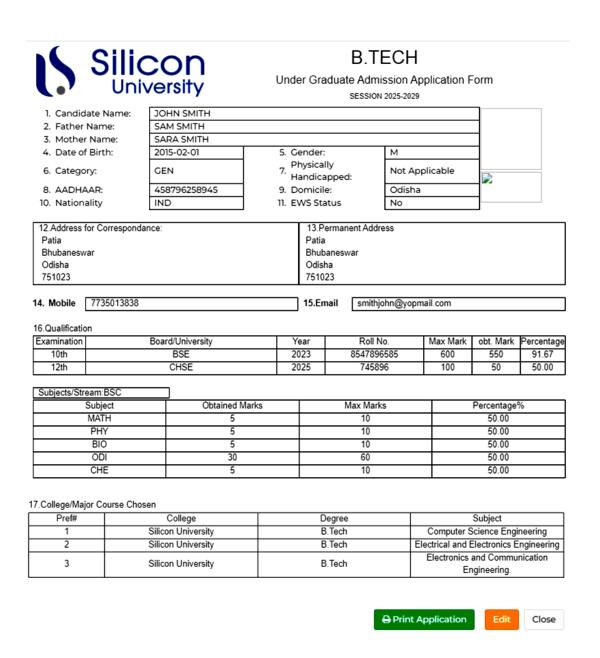


Next, the candidate moves to the **PAYMENT** page.

NO registration fees are required to be paid by the candidate.



Finally, the candidate needs to click the **PREVIEW APPLICATION** and **print** the application form for future reference.



All the above sections must be completed successfully, so that the application will be considered for the University-Level counselling.